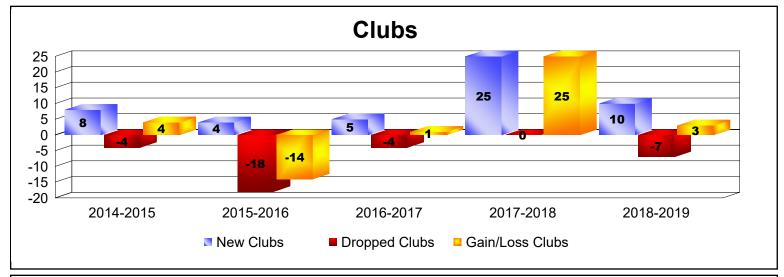
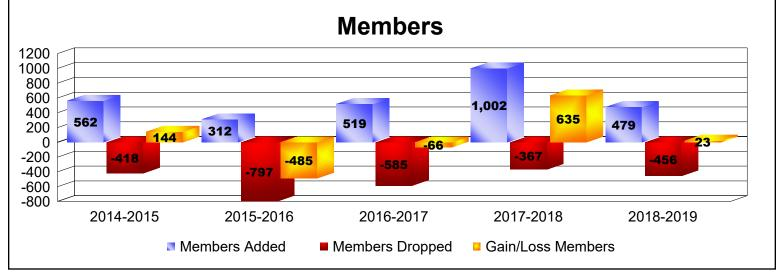
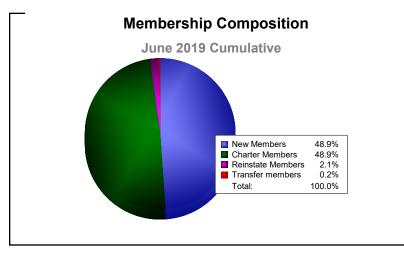
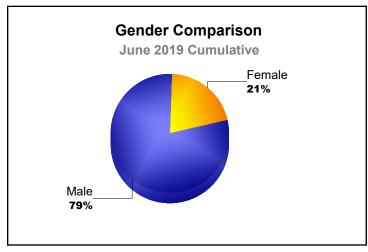
District 315B2 As of June 2019 Cumulative

Year	New Clubs	Dropped Clubs	Gain/ Loss Clubs	New Members	Charter Members	Reinstate Members	Transfer Members	Total Member Added	Total Members Dropped	Gain/ Loss Members
2014-2015	8	-4	4	336	193	22	11	562	-418	144
2015-2016	4	-18	-14	185	115	3	9	312	-797	-485
2016-2017	5	-4	1	375	120	4	20	519	-585	-66
2017-2018	25	0	25	407	527	50	18	1002	-367	635
2018-2019	10	-7	3	234	234	10	1	479	-456	23
Average	10	-7	4	307	238	18	12	575	-525	50









MBR0065 Page 1 of 1 10/23/2019 1:29:18PM